**RESEARCH PAPER** 



# Lactic-based Novel Amine Ionic Liquid: Synthesis and Characterization of [DEA][Lac]

#### Mohsen Samimi\*, Ali Hojatnia

Department of Chemical Engineering, Faculty of Energy, Kermanshah University of Technology, Kermanshah, Iran

Received: 21 August 2018, Revised: 16 August 2019, Accepted: 15 September 2019 © University of Tehran 2019

## Abstract

In this study, a novel amine ionic liquid "Diethanolamine Lactic" [DEA][Lac] was synthesized. The replacement of halogenated ion fluid was used as a modified methodology for the preparation of diethanolamine based on lactic acid. The ionic liquid was characterized using the Fourier transform infrared (FTIR) spectra and the nuclear magnetic resonance (NMR) spectroscopy. The changes in bands' wavelengths and the peaks of the participating elements and process materials have been confirmed before and after synthesis based on the results of FTIR analysis which demonstrate the successful synthesis of diethanolamine lactic. The NMR analysis also clearly confirms the synthesis of the [diethanolamine] [lactic]. Keywords: Diethanolamine, HCl, Ionic Liquids, Lactic Acid, Synthesis

# Introduction

In the past two decades, the term ionic liquids have been limited to liquids with a melting point or glass transition temperature below 100 °C. These compositions are made from organic salts or an early blend of organic and inorganic salt. Characteristics, such as low vapor pressure and dissolving non-polar material, make them special attention. Nowadays, researches on the synthesis and evaluation of ionic liquid compounds significantly have progressed [1-4]. Recently the synthesis of new ionic liquids and the determination of their properties and applications are expanding in industrial fields [2-8]. In addition the use of these components in electrochemical fields [9,10], materials science [11-13], catalysts [14,15], biotechnology [16,17] and separation [18,19] have been reported.

Despite significant advances, the knowledge of the physical, chemical and biological properties of many ionic liquids is still less than the current information on organic solvents. It is important to determine the properties of the ionic liquids and investigate the changes in these properties to synthesize the ionic liquids with required applications. The ionic liquids follow thermodynamic rules and for properties such as vapor pressure, general rules can be generalized to all kinds of ionic liquids; but each group of them have a significant deviation than others, therefore it is not possible to determine such rules that can be extended to all types or even a specific group of ionic liquids. One of the remarkable characteristics of ionic liquids is its span properties. Most of these materials cation were based on imidazolium [20,21], pyridinium [22,23], pyrrolidinium [24,25], phosphonium [26,27], tetraalkylammonium [28,29] and triethanolamine [30]. However, it is possible to use these materials in the structure of lithium batteries, solar cells and other electrochemical equipment [31]. In the present study, a novel and

<sup>\*</sup> Corresponding author

Email: m.samimi@kut.ac.ir (M. Samimi)

cheap ionic liquid with the name of diethanolamine Lactic has been synthesized in two steps. The ionic liquid also was characterized using FTIR spectra and the NMR spectroscopy.

## **Materials and Method**

#### Materials

Lactic acid (*purity*  $\geq$  95.0%), diethanolamine (*purity*  $\geq$  99.0%), and hydrochloric acid (*purity*  $\cong$  37.0%) were purchased from Merck (Germany). Ethanol was purchased from Sigma-Aldrich (USA) and used without further purification. After the synthesis, all the ionic liquids were allowed to stay several days in a high vacuum ( $P \cong 10 \ mbar$ ) to remove any excess organic solvents.

#### Synthesis of Ionic Liquids

#### General Procedure

There are various methods for synthesizing ionic liquids, such as alkylation, anion exchange, microwave synthesis, sonication, halide-free synthesis, protonation synthesis, ionic exchange haloaluminate synthesis, ionic fluid synthesis with the special performance. In this article, another unique method was used. The appropriate diethanolamine (0.1 moles) was dissolved in ethanol (100 mL), solution combined with HCl (0.1 moles) in 100 mL water, to which a solution of the cation halide. The reaction mixture was stirred at room temperature for hours. Then the organic phase was separated, washed with water, dried and the organic solvent was removed under reduced pressure.

Method I: Synthesis of ionic liquid was carried out in two steps. The reaction gives the intermediate solution [DEA] [Cl] in a moderate yield. The first step of the reaction is the halogenation of diethanolamine. The direct reaction occurs between the diethanolamine and hydrochloric acid. Halogenation is a chemical reaction that involves the addition of one or more halogens to a compound or material. Generally, halogenation is the reaction of a halogen with an alkane in which the introduction of halogen atoms occurs into the organic molecule by an addition reaction or by a substitution reaction. In organic synthesis this may involve the addition of molecular halogens: chlorine, bromine, iodine, or fluorine (Cl<sub>2</sub>, Br<sub>2</sub>, I<sub>2</sub>, or F<sub>2</sub>) or hydrohalogenation using: hydrogen chloride, hydrogen bromide, hydrogen iodide, or hydrogen fluoride [32]. The first regarding reaction progress by forming diethanolamine and hydrochloric acid to give a [DEA] [Cl]. A certain amount of diethanolamine was dissolved in ethanol to obtain the ultimate concentration of 1 M diethanolamine. 1 M of hydrochloric acid also prepared and the system was mixed at 60 °C for 12 hours and then incubated at room temperature for 48 hours. The obtained liquid was initially distilled off and then placed in a conventional oven at 95 °C for 12 hours. In the next step, the concentrated solution was placed in a rotary evaporator (attached to the vacuum pump, 100 rpm) at a temperature of 80 °C for 3 hours. The solution was washed 3 times with distilled water and placed in oven and rotary. In the final step, for further purification, the solution was placed in a vacuum oven for 5 hours at 80 °C. The resulting material will be [DEA] [C1]. The material obtained in the first stage was dissolved in 100 ml ethanol. In this part, 0.1 mole of lactic acid, as described in the previous step, was added to the solution under the same operating conditions and the steps of mixing, distilling, ordinary oven, rotary and oven vacuum are repeated. The resulting substance is [DEA lactate]. The structure and reaction of the synthesized ionic liquid are shown in Fig. 1. [DEA][Cl] is a yellow liquid used in the second step. The most often used halogenation method for ionic liquid synthesis is based on chloroethane. Even though this is a fast reaction, the main drawback of this preparation procedure is more expensive. In this study, the use of another hydrogenation method is described.

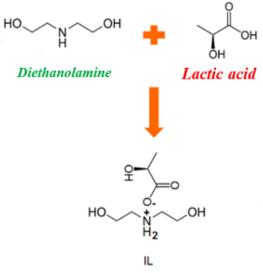


Fig 1. Structure and reaction of the synthesized ionic liquid

<u>Method II</u>: A certain amount of diethanolamine was dissolved in ethanol to obtain the ultimate concentration of 1 M diethanolamine. Lactic acid (1 M in distilled water) also prepared and the system was mixed at 60 °C for 12 hours and then incubated at room temperature for 48 hours. The obtained solution was initially distilled off and then placed in a conventional oven at 95 °C for 12 hours. In the next step, the concentrated solution was placed in a rotary evaporator (attached to the vacuum pump, 100 rpm) at a temperature of 80 °C for 3 hours. The solution was washed 3 times with distilled water (50 ml) and repeated each time in a conventional oven at rotary oven at the same residence time. In the final step, for further purification, the solution was placed in a vacuum oven for 5 hours at 80 °C. The resulting material will be [DEA] [Lac].

#### Analyses

#### Nuclear Magnetic Resonance Spectroscopy

The 1H and 13C were recorded using a Bruker Avance 400 spectrometer, operating at 400 MHz for 1H. 13C NMR spectra were recorded on a Bruker AMX 400 spectrometer. The chemical shifts are noted in parts per million (ppm) the coupling constants are given in Hz.

## Fourier Transform Infrared Spectrometer

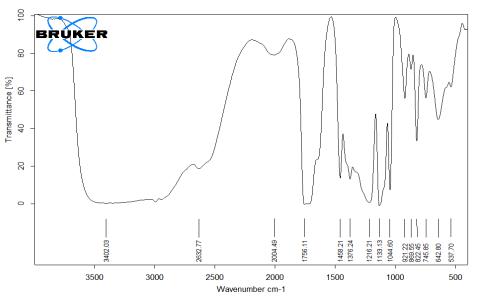
Fourier transform infrared spectroscopy (FTIR) spectra of diethanolamine based ionic liquids reveals information of interaction between diethanolamine cation with an anion. Structural factors like the position of cation and anion determine the physical and chemical properties of the ILs [33,34]. The equipment used in this study was Fourier transform infrared spectroscopy Bruker. At the beginning and end of the test, (FT-IR) is used to determine the chemical reaction process.

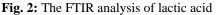
#### **Results and discussion**

In order to characterize and identification of ionic liquid FTIR analysis and NMR analysis have been used [35,36].

#### FTIR Analysis (Fourier-Transform Infrared Spectroscopy)

The identification of the synthesized sample was performed using FTIR spectrophotometry technique. The results of the FTIR analysis of lactic acid, diethanolamine and [DEA] [Lac] are shown in Figs. 2-4 respectively. According to the spectra obtained from the analysis of samples, lactic acid shows characteristic peaks at 3402 cm<sup>-1</sup> (OH), 1756 cm<sup>-1</sup> (C=O), and 1216 cm<sup>-1</sup> (C-O). These peaks are demonstrated at 3369 cm<sup>-1</sup> (OH), 1728 cm<sup>-1</sup> (C=O), and 1231 cm<sup>-1</sup> (C-O) in the synthesized ionic liquid. Also, diethanolamine shows characteristic peaks at 866 cm<sup>-1</sup> (bending NH) and 1456 cm<sup>-1</sup> (stretching C-N) that are exhibited at 855 cm<sup>-1</sup> and 1455 cm<sup>-1</sup> at the synthesized compound. The successful synthesis of the ionic liquid is evidenced using these characterization bands in the ionic liquid.





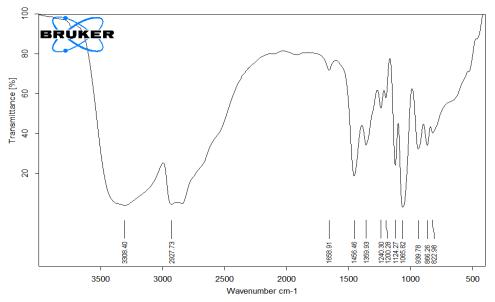


Fig. 3. The FTIR analysis of diethanolamine

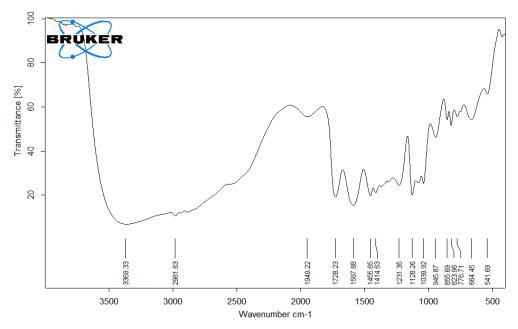


Fig. 4. The FTIR analysis results for the synthesized diethanolamine lactic [DEA] [Lac]

## NMR Analysis (Nuclear magnetic resonance spectroscopy)

The produced ionic liquid was characterized using 1HNMR and 13CNMR (400 MHz, D<sub>2</sub>O). Data of characterization were in compliance with the expected structure. The details of spectra are:

Diethanolamine lactate. IR 3369.33, 2981.63, 1949.22, 1728.23, 1587.88, 1455.65, 1414.63, 1231.35, 1128.26, 1039.92, 945.87, 855.87, 832.96, 776.71, 664.45, 541.69 cm<sup>-1</sup> HNMR (400MHz,D<sub>2</sub>O)  $\delta$  1.2 (3H,d), 3.00 (4H,t), 3.63 (4H,t), 4.0 (1H,q), 4.69 (2H,s). 13CNMR (400 MHz, D2O)  $\delta$  19.71, 48.81, 56.41, 67.40, 180.49. According to the spectrum, the total carbon numbers obtained equaled 5. The results of HNMR and 13CNMR analysis are shown in Figs. 5 and 6 respectively.

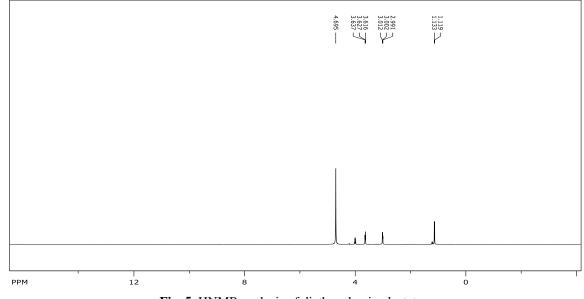


Fig. 5. HNMR analysis of diethanolamine lactate

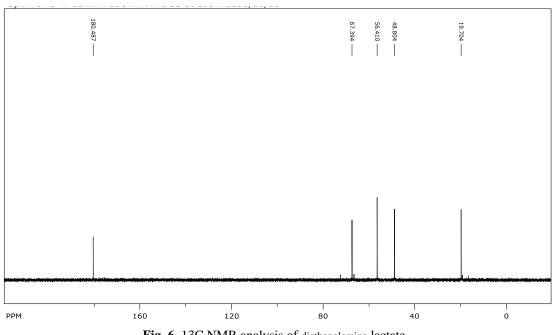


Fig. 6. 13C NMR analysis of diethanolamine lactate

## **Physicochemical Properties**

The [DEA] [Cl] has a high viscous and in yellow color and on the other side, the ionic liquid called [DEA] [Lac] is colorless and high viscous liquid.

## Conclusions

With regard to the applications and specific properties of ionic liquids, in this work, a novel amine ionic liquid "diethanolamine Lactic" has been synthesized in two simple steps. The procedure makes use of inexpensive starting compounds, as well as a cheap halogenation agent (HCl). The changes in bands' wavelengths and the peaks of the participating elements and process materials have been confirmed before and after synthesis based on the results of FTIR analysis and demonstrate the successful synthesis of diethanolamine lactic. The NMR analysis also clearly confirms the synthesis of diethanolamine lactic acid. Amine bases property in the ionic liquid can be obtained in good yields with several different anions.

## Abbreviations

°C	Celsius degree
Cl	Chlorine
$cm^{-1}$	inverse centimeter
DEA	Diethanolamine
FTIR	Fourier transform infrared
HCl	Hydrogen chloride
Hz	Hertz
L	Liter
Μ	mole
NMR	Nuclear Magnetic Resonance
ppm	Part per million
rpm	speed of rotation per minutes

# Acknowledgments

The present work was financially supported by the Kermanshah University of Technology. The authors are also grateful to Professor Philip G. Jessop from Queen's University for its scientific advisory.

# References

- [1] Luo QX, An BW, Ji M, Zhang J. Hybridization of metal–organic frameworks and task-specific ionic liquids: fundamentals and challenges. Materials Chemistry Frontiers. 2018;2(2):219-34.
- [2] Wang LY, Xu YL, Li ZD, Wei YN, Wei JP. CO<sub>2</sub>/CH<sub>4</sub> and H<sub>2</sub>S/CO<sub>2</sub> selectivity by ionic liquids in natural gas sweetening. Energy & fuels. 2017 Dec 22;32(1):10-23.
- [3] Wei Z, Zhang ZH, Wang MM, Xu L, Liu B, Jiao H. Combination effect of ligands and ionic liquid components on the structure and properties of manganese metal–organic frameworks. CrystEngComm. 2017;19(36):5402-11.
- [4] Kinik FP, Uzun A, Keskin S. Ionic liquid/metal–organic framework composites: from synthesis to applications. ChemSusChem. 2017 Jul 21;10(14):2842-63.
- [5] Wang B, Qin L, Mu T, Xue Z, Gao G. Are ionic liquids chemically stable?. Chemical reviews. 2017 Feb 27;117(10):7113-31.
- [6] Cui G, Wang J, Zhang S. Active chemisorption sites in functionalized ionic liquids for carbon capture. Chemical Society Reviews. 2016;45(15):4307-39.
- [7] Basile A, Bhatt AI, O'Mullane AP. Stabilizing lithium metal using ionic liquids for long-lived batteries. Nature communications. 2016 Jun 13;7:ncomms11794.
- [8] Forsyth M, Girard GM, Basile A, Hilder M, MacFarlane DR, Chen F, Howlett PC. Inorganicorganic ionic liquid electrolytes enabling high energy-density metal electrodes for energy storage. Electrochimica Acta. 2016 Dec 1;220:609-17.
- [9] Ohno H, editor. Electrochemical aspects of ionic liquids. John Wiley & Sons; 2005 Aug 8.
- [10] O'regan B, Grätzel M. A low-cost, high-efficiency solar cell based on dye-sensitized colloidal TiO<sub>2</sub> films. nature. 1991 Oct;353(6346):737.
- [11] Ye C, Liu W, Chen Y, Yu L. Room-temperature ionic liquids: a novel versatile lubricant. Chemical Communications. 2001(21):2244-5.
- [12] Wang Y, Yang H. Synthesis of CoPt nanorods in ionic liquids. Journal of the American Chemical Society. 2005 Apr 20;127(15):5316-7.
- [13] Ding K, Miao Z, Liu Z, Zhang Z, Han B, An G, Miao S, Xie Y. Facile synthesis of high quality TiO2 nanocrystals in ionic liquid via a microwave-assisted process. Journal of the American Chemical Society. 2007 May 23;129(20):6362-3.
- [14] Zhao D, Wu M, Kou Y, Min E. Ionic liquids: applications in catalysis. Catalysis today. 2002 May 15;74(1-2):157-89.
- [15] Geldbach TJ, Dyson PJ. A versatile ruthenium precursor for biphasic catalysis and its application in ionic liquid biphasic transfer hydrogenation: conventional vs task-specific catalysts. Journal of the American Chemical Society. 2004 Jul 7;126(26):8114-5.
- [16] Mora-Pale M, Meli L, Doherty TV, Linhardt RJ, Dordick JS. Room temperature ionic liquids as emerging solvents for the pretreatment of lignocellulosic biomass. Biotechnology and bioengineering. 2011 Jun;108(6):1229-45.
- [17] Ouellet M, Datta S, Dibble DC, Tamrakar PR, Benke PI, Li C, Singh S, Sale KL, Adams PD, Keasling JD, Simmons BA. Impact of ionic liquid pretreated plant biomass on Saccharomyces cerevisiae growth and biofuel production. Green Chemistry. 2011;13(10):2743-9.
- [18] Azizi D, Larachi F. Immiscible dual ionic liquid-ionic liquid mineral separation of rare-earth minerals. Separation and Purification Technology. 2018 Jan 31;191:340-53.
- [19] Karpińska M, Wlazło M, Domańska U. Investigation on the ethylbenzene/styrene separation efficiency with ionic liquids in liquid–liquid extraction. Chemical Engineering Research and Design. 2017 Dec 1;128:214-20.

- [20] Mashuga M, Olasunkanmi L, Adekunle A, Yesudass S, Kabanda M, Ebenso E. Adsorption, thermodynamic and quantum chemical studies of 1-hexyl-3-methylimidazolium based ionic liquids as corrosion inhibitors for mild steel in HCl. Materials. 2015 Jun 17;8(6):3607-32.
- [21] Hanza AP, Naderi R, Kowsari E, Sayebani M. Corrosion behavior of mild steel in H2SO4 solution with 1, 4-di [1'-methylene-3'-methyl imidazolium bromide]-benzene as an ionic liquid. Corrosion Science. 2016 Jun 1;107:96-106.
- [22] Likhanova NV, Domínguez-Aguilar MA, Olivares-Xometl O, Nava-Entzana N, Arce E, Dorantes H. The effect of ionic liquids with imidazolium and pyridinium cations on the corrosion inhibition of mild steel in acidic environment. Corrosion Science. 2010 Jun 1;52(6):2088-97.
- [23] Kodama K, Tsuda R, Niitsuma K, Tamura T, Ueki T, Kokubo H, Watanabe M. Structural effects of polyethers and ionic liquids in their binary mixtures on lower critical solution temperature liquidliquid phase separation. Polymer journal. 2011 Mar;43(3):242.
- [24] Sun J, Macfarlane DR, Forsyth M. A new family of ionic liquids based on the 1-alkyl-2-methyl pyrrolinium cation. Electrochimica acta. 2003 May 30;48(12):1707-11.
- [25] Golding J, Hamid N, Macfarlane DR, Forsyth M, Forsyth C, Collins C, Huang J. N-methyl-Nalkylpyrrolidinium hexafluorophosphate salts: novel molten salts and plastic crystal phases. Chemistry of materials. 2001 Feb 19;13(2):558-64.
- [26] Zhang C, Xin B, Xi Z, Zhang B, Li Z, Zhang H, Li Z, Hao J. Phosphonium-based ionic liquid: a new phosphorus source toward microwave-driven synthesis of nickel phosphide for efficient hydrogen evolution reaction. ACS Sustainable Chemistry & Engineering. 2017 Dec 20;6(1):1468-77.
- [27] Yu L, Garcia D, Ren R, Zeng X. Ionic liquid high temperature gas sensors. Chemical Communications. 2005(17):2277-9.
- [28] Zhou ZB, Matsumoto H, Tatsumi K. Low-melting, low-viscous, hydrophobic ionic liquids: aliphatic quaternary ammonium salts with perfluoroalkyltrifluoroborates. Chemistry–A European Journal. 2005 Jan 7;11(2):752-66.
- [29] Pernak J, Syguda A, Mirska I, Pernak A, Nawrot J, Pradzyńska A, Griffin ST, Rogers RD. Cholinederivative-based ionic liquids. Chemistry–A European Journal. 2007 Aug 17;13(24):6817-27.
- [30] Zhang Z, Zhang Q, Zhang T, Li W. Isobaric vapor–liquid equilibrium of tert-butyl alcohol + water + triethanolamine-based ionic liquid ternary systems at 101.3 kPa. Journal of Chemical & Engineering Data. 2015 Jun 9;60(7):2018-27.
- [31] Heintz A. Recent developments in thermodynamics and thermophysics of non-aqueous mixtures containing ionic liquids. A review. The Journal of Chemical Thermodynamics. 2005 Jun 1;37(6):525-35.
- [32] Speight JG. Chemical Transformations in the Environment. Environmental Organic Chemistry for Engineers; Butterworth-Heinemann: Oxford, UK. 2017:305-53.
- [33] Giernoth R. In situ ir spectroscopy. In: Rogers RD, Seddon KR, editors. ionic liquids: Toward the detection of reactive intermediates in transition metal catalysis. American Chemical Society; 2005.
- [34] Lin-Vien D, Colthup NB, Fateley WG, Grasselli JG. The handbook of infrared and Raman characteristic frequencies of organic molecules. Elsevier; 1991 Dec 2.
- [35] Lv B, Xia Y, Shi Y, Liu N, Li W, Li S. A novel hydrophilic amino acid ionic liquid [C2OHmim][Gly] as aqueous sorbent for CO<sub>2</sub> capture. International Journal of Greenhouse Gas Control. 2016 Mar 1;46:1-6.
- [36] de Castro CA, Langa E, Morais AL, Lopes ML, Lourenço MJ, Santos FJ, Santos MS, Lopes JN, Veiga HI, Macatrão M, Esperança JM. Studies on the density, heat capacity, surface tension and infinite dilution diffusion with the ionic liquids [C<sub>4</sub>mim][NTf<sub>2</sub>],[C<sub>4</sub>mim][dca],[C<sub>2</sub>mim][EtOSO<sub>3</sub>] and [Aliquat][dca]. Fluid Phase Equilibria. 2010 Jul 15;294(1-2):157-79.



This article is an open-access article distributed under the terms and conditions of the Creative Commons Attribution (CC-BY) license.